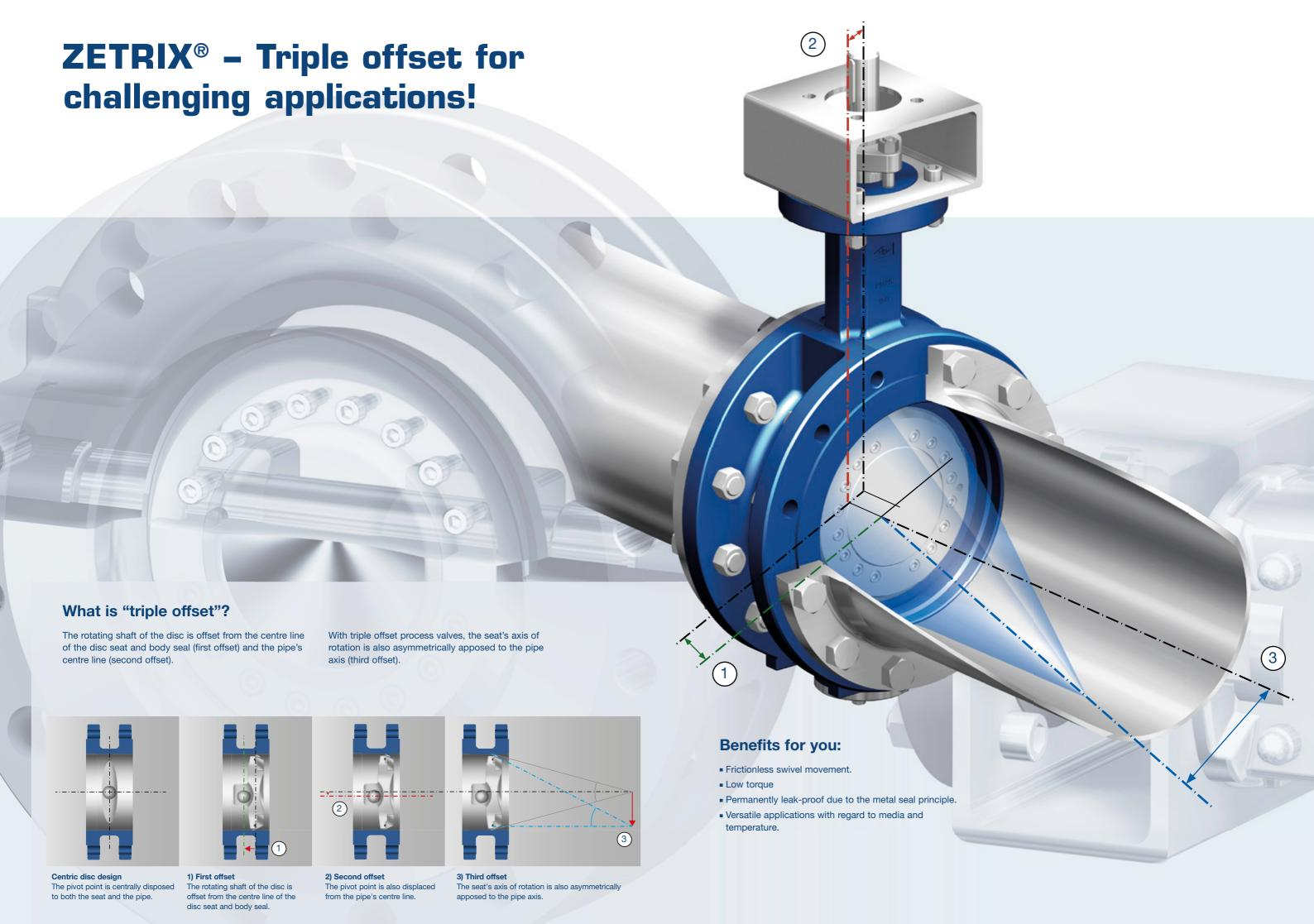
ZETRIX®

The ARI process valve


TRIPLE OFFSET DESIGN. METAL SEAL.
SELF-ALIGNING SEALING RING







ZETRIX® – The metal sealing process valve



Reliably tight - even in toughest industrial environments

- Due to the triple offset disc design (maximum closing force with minimum effort).
- Due to the "smart" sealing ring (uniform closing force, the ring is self-aligning and free-floating on the sealing surface).
- Due to a wide range of additional safety options.
- Due to the stellited seat (Stellite™ No. 21) as standard version.
- Due to the metal seal principle.

Durability

- Long and maintenance free service life due to the stellited seat.
- Rotary movement without wear or friction (seat and sealing ring) due to the optimised contact angles.
- Hardened stainless steel bearings.

Options:

- "Clean air" bushing acc. to TA-Luft / ISO 15848
- Blow-out protection acc. to API 609
- Double packing with drainage line (e.g. for thermal oil services)
- Flushing port for the shaft bearings and buffer port for protecting the stuffing box
- Flushing port for the bottom flange
- Welded bottom flange
- Test port
- Heating jacket
- RTJ / tongue-and-groove flange
- Solid sealing ring for special applications

Performance features at a glance:

- Design: EN 12516, ASME B16.34, API 609
- Flange connection*: EN 1092, ASME 16.5, ASME 16.47
- Butt-weld ends*: DIN EN 12627, ASME B16.25
- Nominal diameter *

Double flange: DN 80-1400 / 3" to 56" Fully lugged: DN 80-600 / 3" to 24" Butt-weld ends: DN 80-800 / 3" to 32"

■ Nominal pressure *

PN 10-40, PN 63, PN 100 / Class 150, Class 300, Class 600 Oil and gas processing, refineries, petrochemicals,

■ Face to face *

Double flange: DIN EN 558-1 Series 13, 14 and 15, ISO 5752, API 609

Fully lugged: DIN EN 558-1 Series16, ISO 5752 Butt-weld ends: DIN EN 558-1 Series14, ISO 5752

Material *

Cast carbon steel (1.0619 +N; SA216WCB) Cast stainless steel (1.4408; SA351CF8M)

- Temperature *: -60°C to +450°C
- Flow media: Liquids, gases, vapours
- Actuators:

Manual gearbox, pneumatic, electric, hydraulic drives

Approvals:

Firesafe, TA-Luft / ISO 15848-1, SIL, ATEX, EAC

■ Typical applications

Oil and gas processing, refineries, petrochemicals, chemicals, power plants, district heating, solar thermal power stations, pulp and paper, steelworks, sugar processing, industrial and plant manufacturing — reference lists on request.


■ * Other designs on request

Absolutely tight. Versatile. Durable. Safe.




Design

- Body acc. to EN 12516, ASME B16.34 and API 609.
- Tight metal shut-off.
- Triple offset sealing geometry.
- Flexible, self-aligning, lamellar metal sealing ring (floating).
- Optimised characteristic permits shut-off and control function.
- Extended bonnet suitable for pipe insulation from -60°C to +450°C.
- Easy to automate due to the actuator interface incl. position indicator acc. to ISO 5211.



Self-aligning sealing ring facilitates thermal compensation and ensures tightness regardless of temperature variations.



Lamellar structure made of stainless steel and graphite lends additional elasticity to the sealing ring. Double sealing mechanism in the form of a special, spiralwound gasket made from a heat-

resistant elastic material.



Triple offset design guarantees a frictionless rotary movement of the sealing ring into the seat.



The ZETRIX® process valve seals according to the area seating principle; the required contact pressure is applied via the actuator, the switch-off takes place as a function of the torque.

Safety

- Tightness (bidirectional) conforming to leakage rate A in accordance with EN 12266, API 598.
- Bearing protectors.
- Blow-out protected stem, optionally also according to API 609.
- Retaining ring and thrust bearing bolts locked.
- Pressure-temperature profile acc. to EN 1092,
- Approvals: Firesafe, TA-Luft / ISO 15848-1, SIL, ATEX, EAC.



Optimal durability because even the standard version has a stellited seat.




Maximum closing force with minimum effort because the contact angles are optimised with



ZETRIX® is extremely versatile. It can be Double block & bleed (DBB) used as a pipe-end valve on both sides provides safe double blocking (accident pre-vention regulations must be with the void monitored and our special geometry optimisation observed). The bracket for mounting the optional pressure relief to actuator is defined according to ISO 5211. atmosphere. The extended bonnet allows insulation thicknesses in line with industrial standards







Finite element analysis

The finite element analysis (FEA) is a numerical calculation technique that was used to simulate the stresses and their distribution occurring in the ZETRIX® process valve. The aim was to achieve the required strength at pressure load levels in combination with an optimal weight and a flow friendly shape.



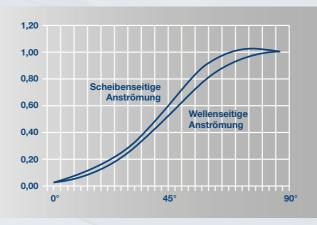
State-of-the-art flow simulations

The twofold objective of uniform flow and high flow capacity was realised with the aid of special flow software. The software simulations enable the flow velocity, flow direction and pressure distribution to be visualised. Due to the optimised ZETRIX® geometry, turbulences and pressure loss are reduced to a minimum.



Rigorous tests (here: firesafe)

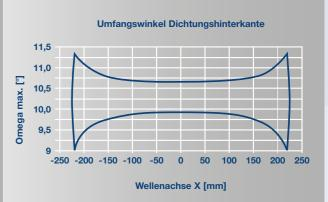
"Firesafe" is a basic stipulation in many of the environments where the ZETRIX® process valve is used. As a triple offset process valve with a tight metal seal, ZETRIX® meets all requirements according to ISO 10497 / API 607 6th edition.



Characteristic measurements

The flow values at different opening angles were measured in an accredited testing laboratory.

The resulting curves were used to determine the exact control characteristic of the ZETRIX® process valve.



Contact angle calculation

The peripheral closing angle was optimised to ensure that the valve opens and closes without sticking and without friction. Our sizing software allows the contact angle at the perimeter of the ZETRIX® process valve to be visualised.

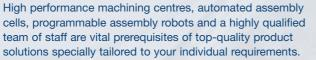


Modern technologies ...

... are the key to optimal safety and reliability.

Our products are manufactured at three different locations - all of them in Germany - promptly and according to rigorous quality criteria.

cells, programmable assembly robots and a highly qualified team of staff are vital prerequisites of top-quality product solutions specially tailored to your individual requirements.





The valve bodies are manufactured on fully automated, CNC controlled machining centres. Our CNC programs are written on the basis of CAD data and transferred to the control online. The workpieces are clamped in specially designed fixtures that guarantee maximum machining stability and short set-up times.



The sealing surface is coated with stellite by a fully automatic welding robot with an integrated measuring system. All CNC programs are developed by our expert in-house programmers. The precise synchronisation of the welding system's eight axes ensures high product quality.

The benefit for you: Optimal reliability and efficiency.



With the three-dimensional measuring system, the valves can be measured and scanned against 3D data and subsequently evaluated and saved on a PC. The measurements are carried out directly in the machine to ensure reliable production processes.



Every ZETRIX® process valve is leak-tested according to DIN EN 12266. The test pressures and times are stored on our computer aided test bench. Special tests can also be performed at the customer's request.

For control - isolation - safety - steam trapping - application technology.

Your strong partner - in more than 60 countries worldwide



Technology is our life

Highly qualified ARI engineers develop products for tomorrow's world using the very latest techniques. Our suppliers are selected according to the strictest possible criteria, to ensure that only premium quality materials are used. Our state-of-the-art production technologies leave no room for mistakes.

Thanks to our dense sales network, expert advice is available from a sales partner close to you in more than 60 countries worldwide as well as from ARI branches in Austria, Denmark, the UK, France, Spain, Italy, Russia, Finland, the USA, Brasil, India, China, Malaysia, Singapore, South Korea and UAE.

Are you a professional user of high-quality, heavy-duty valves? Would you like to reap the benefits of a strong partner? Our mission is to help you maximise your profit.

Tailor-made solutions

20,000 products in more than 200,000 variants mean almost unlimited possibilities depending on your application, with solutions specially tailored to your individual requirements.

Control valves, pressure reducing valves, pressure regulators, temperature controllers without auxiliary power, butterfly valves, globe valves, safety valves, steam traps, measuring technologies and accessories such as pressure reducing stations, heat exchangers, condensate return systems and condensate pumps – your key to maximum flexibility and efficiency.

Quality that pays off

Our continuous quality monitoring throughout all phases of the production process is documented in some twenty system approvals from acceptance bodies and classification societies like Det Norske Veritas, Lloyd's Register Quality Assurance, German Lloyd, SELO (China), CCS (China), the Korean Register, the Russian Maritime Register of Shipping, TR CU (EAC), Rostechnadzor (Russia) and many more.

Quality made by ARI – your key to reliability, durability and guaranteed safety.



ARI product diversity



Control valves

(BR 422/462, 470/471)

STFVI® Pro

Control

Safety



STEVI® Vario (BR 448/449)



STEVI® Smart (BR 423/463, 425/426,440/441, 450/451)



Control without auxiliary power PREDU® / PREDEX® / PRESO® / TEMPTROL®



Process Valves
ZETRIX®
High Performance-Valves
ZEDOX®



Butterfly valves
ZESA®/GESA®/ZIVA®



Bellows sealed valves FABA® Plus, FABA® Supra I/C



Stop valves with gland seal STOBU®



Safety valves (DIN/EN) SAFE



Safety valves (DIN/EN) SAFE TCP



Safety valves (API 526, ASME) REYCO® R



Safety valves (ASME) REYCO® RL



Steam traps CONA® (mechanical ball float / thermostatic bimetallic and membrane / thermodynamic), monitoring systems CONA® Control



Manifolds CODI® for collecting and diverting purpose



Steam traps with multivalving technology CONA® "All-in-One" (incl. stop valve, inside strainer, back-flow protection, drain valve)



Mechanical pump systems CONLIFT®, CONA® P

Engineered Systems



z.B. Druckreduzierstation PREsys®



z.B. Wärmetauscher ENCOsys®



z.B. Kondensatrückspeiseanlage CORsys®



z.B. Speisewasserbehälter mit Entgaserdom

Profit from diversity made by ARI.

Please don't hesitate to ask for more information!

